

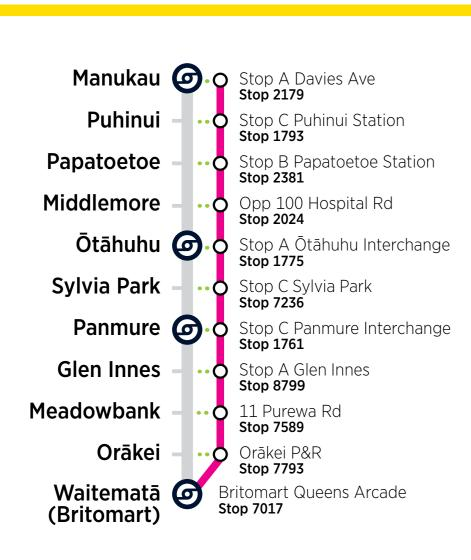


Rail Bus Timetable

Saturday 3 and Sunday 4 August 2024 and Saturday 10 and Sunday 11 August 2024

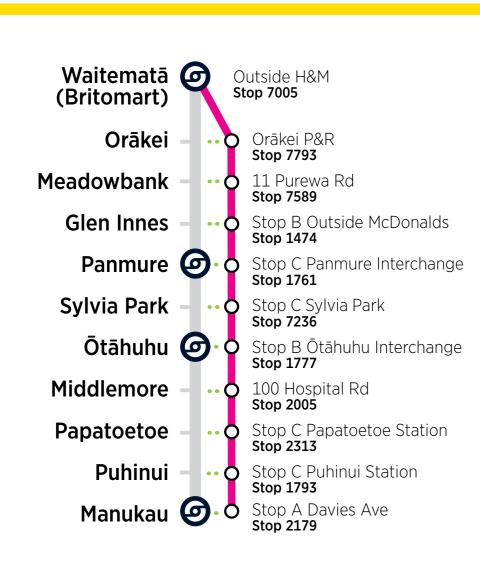
Rail buses replace trains between Waitematā (Britomart) and Manukau

Towards Waitematā (Britomart) City Centre



STATION	Manukau	Puhinui	Papatoetoe	Middlemore	Ōtāhuhu	Sylvia Park	Panmure	Glen Innes	Meadowbank	Orākei	Waitematā (Britomart)
RAIL BUS STOP	Stop A Davies Ave Stop 2179	Stop C Puhinui Station Stop 1793	Stop B Papatoetoe Station Stop 2381	Opp 100 Hospital Rd Stop 2024	Stop A Ōtāhuhu Interchange Stop 1775	Stop C Sylvia Park Stop 7236	Stop C Panmure Interchange Stop 1761	Stop A Glen Innes Stop 8799	11 Purewa Rd Stop 7589	Orākei P&R Stop 7793	Britomart Queens Arcade Stop 7017
RBE	05:33	05:40	05:45	05:50	05:56	06:07	06:15	06:22	06:35	06:48	06:58
RBE	05:53	06:00	06:05	06:10	06:16	06:27	06:35	06:42	06:55	07:08	07:18
RBE	06:13	06:20	06:25	06:30	06:36	06:47	06:55	07:02	07:15	07:28	07:38
RBE	06:33	06:40	06:45	06:50	06:56	07:07	07:15	07:22	07:35	07:48	07:58
RBE	06:53	07:00	07:05	07:10	07:16	07:27	07:35	07:42	07:55	08:08	08:18
Then at the following minutes past each hour											
RBE	:13	:20	:25	:30	:36	:47	:55	:02	:15	:28	:38
RBE	:33	:40	:45	:50	:56	:07	:15	:22	:35	:48	:58
RBE	:53	:00	:05	:10	:16	:27	:35	:42	:55	:08	:18
	Until										
RBE	18:13	18:20	18:25	18:30	18:36	18:47	18:55	19:02	19:15	19:28	19:38
RBE	18:33	18:40	18:45	18:50	18:56	19:07	19:15	19:22	19:35	19:48	19:58
RBE	18:53	19:00	19:05	19:10	19:16	19:27	19:35	19:42	19:55	20:08	20:18
RBE	19:13	19:20	19:25	19:30	19:36	19:47	19:55	20:02	20:15	20:28	20:38
RBE	19:43	19:50	19:55	20:00	20:06	20:17	20:25	20:32	20:45	20:58	21:08
RBE	20:13	20:20	20:25	20:30	20:36	20:47	20:55	21:02	21:15	21:28	21:38
RBE	20:43	20:50	20:55	21:00	21:06	21:17	21:25	21:32	21:45	21:58	22:08
RBE	21:13	21:20	21:25	21:30	21:36	21:47	21:55	22:02	22:15	22:28	22:38
RBE	21:43	21:50	21:55	22:00	22:06	22:17	22:25	22:32	22:45	22:58	23:08
RBE	22:13	22:20	22:25	22:30	22:36	22:47	22:55	23:02	23:15	23:28	23:38
	Trips below operate Saturday only										
RBE	22:43	22:50	22:55	23:00	23:06	23:17	23:25	23:32	23:45	23:58	00:08
RBE	23:13	23:20	23:25	23:30	23:36	23:47	23:55	00:02	00:15	00:28	00:38
RBE	23:43	23:50	23:55	00:00	00:06	00:17	00:25	00:32	00:45	00:58	01:08
RBE	00:13	00:20	00:25	00:30	00:36	00:47	00:55	01:02	01:15	01:28	01:38
RBE	00:43	00:50	00:55	01:00	01:06	01:17	01:25	01:32	01:45	01:58	02:08
RBE	01:13	01:20	01:25	01:30	01:36	01:47	01:55	02:02	02:15	02:28	02:38
RBE = Rail Bus Eastern Line											

Towards Manukau



STATION	Waitematā (Britomart)	Orākei	Meadowbank	Glen Innes	Panmure	Sylvia Park	Ōtāhuhu	Middlemore	Papatoetoe	Puhinui	Manukau
RAIL BUS STOP	Outside H&M Stop 7005	Orākei P&R Stop 7793	11 Purewa Rd Stop 7589	Stop B Outside McDonalds Stop 1474	Stop C Panmure Interchange Stop 1761	Stop C Sylvia Park Stop 7236	Stop B Ōtāhuhu Interchange Stop 1777	100 Hospital Rd Stop 2005	Stop C Papatoetoe Station Stop 2313	Stop C Puhinui Station Stop 1793	Stop A Davies Ave Stop 2179
RBE	05:42	05:52	06:03	06:15	06:21	06:28	06:44	06:49	06:54	06:59	07:06
RBE	06:02	06:12	06:23	06:35	06:41	06:48	07:04	07:09	07:14	07:19	07:26
RBE	06:22	06:32	06:43	06:55	07:01	07:08	07:24	07:29	07:34	07:39	07:46
RBE	06:42	06:52	07:03	07:15	07:21	07:28	07:44	07:49	07:54	07:59	08:06
Then at the following minutes past each hour											
RBE	:02	:12	:23	:35	:41	:48	:04	:09	:14	:19	:26
RBE	:22	:32	:43	:55	:01	:08	:24	:29	:34	:39	:46
RBE	:42	:52	:03	:15	:21	:28	:44	:49	:54	:59	:06
	Until										
RBE	18:02	18:12	18:23	18:35	18:41	18:48	19:04	19:09	19:14	19:19	19:26
RBE	18:22	18:32	18:43	18:55	19:01	19:08	19:24	19:29	19:34	19:39	19:46
RBE	18:42	18:52	19:03	19:15	19:21	19:28	19:44	19:49	19:54	19:59	20:06
RBE	19:02	19:12	19:23	19:35	19:41	19:48	20:04	20:09	20:14	20:19	20:26
RBE	19:25	19:35	19:46	19:58	20:04	20:11	20:27	20:32	20:37	20:42	20:49
RBE	19:55	20:05	20:16	20:28	20:34	20:41	20:57	21:02	21:07	21:12	21:19
RBE	20:25	20:35	20:46	20:58	21:04	21:11	21:27	21:32	21:37	21:42	21:49
RBE	20:55	21:05	21:16	21:28	21:34	21:41	21:57	22:02	22:07	22:12	22:19
RBE	21:25	21:35	21:46	21:58	22:04	22:11	22:27	22:32	22:37	22:42	22:49
RBE	21:55	22:05	22:16	22:28	22:34	22:41	22:57	23:02	23:07	23:12	23:19
RBE	22:25	22:35	22:46	22:58	23:04	23:11	23:27	23:32	23:37	23:42	23:49
	Trips below										
RBE	22:55	23:05	23:16	23:28	23:34	23:41	23:57	00:02	00:07	00:12	00:19
RBE	23:25	23:35	23:46	23:58	00:04	00:11	00:27	00:32	00:37	00:42	00:49
RBE	23:55	00:05	00:16	00:28	00:34	00:41	00:57	01:02	01:07	01:12	01:19
RBE	00:25	00:35	00:46	00:58	01:04	01:11	01:27	01:32	01:37	01:42	01:49
RBE	00:55	01:05	01:16	01:28	01:34	01:41	01:57	02:02	02:07	02:12	02:19
RBE	01:25	01:35	01:46	01:58	02:04	02:11	02:27	02:32	02:37	02:42	02:49
	RBE = Rail Bus Eastern Line										

- Customers paying in cash must purchase train tickets at a train station before boarding rail buses.
- Some rail buses cannot accommodate mobility scooters, bicycles, or larger personal items.
- Please make yourself visible to the bus driver and signal the driver to stop.
- AT HOP customers must tag-on when boarding a train or rail bus and tag-off when leaving the station or bus.
- Your AT HOP fare for combined bus and train trips will be calculated based on the start and end of your journey. The journey can use up to five bus or train trips within four hours, with a maximum transfer time of 30 minutes between each trip.
- Terms of use of AT HOP cards are available at AT.govt.nz/ATHOP.



and the Train line which is running as scheduled. Train service not operating Walking access. Usually short These symbols indicate the section of the Train line which distance between different Platforms or Bus Stops. are not operating a service. Rail Buses service available.

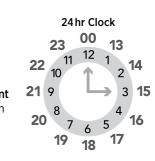
Train service operating

These symbols indicate the

location of the Train Stations

Bus and Connecting Services Regular services indicated above connect you to local interchanges and key destinations.

Key Station or Connection Point This symbol indicates a location to connect to other bus and



timetable operates. When Waitangi Day (6 Feb) or Anzac Day (25 April) fall on a Saturday, normal Disclaimer: Actual bus frequency may vary due to traffic road conditions or other unplanned circumstances. This information is a true and accurate guide at the time of publication. However Auckland Transport and its operators reserve the right to change services without Conditions of Carriage. For clarification on all issues it is recommended you contact Auckland Transport.







