AT People Stats

Reporting as at April 2024

1,754.0

1782

Headcount

\$11.6M

Leave liability

36

Time to Hire Days

11% 12.3%

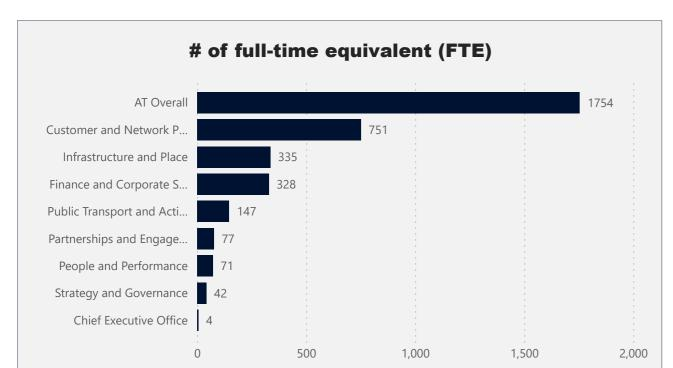
Voluntary Turnover

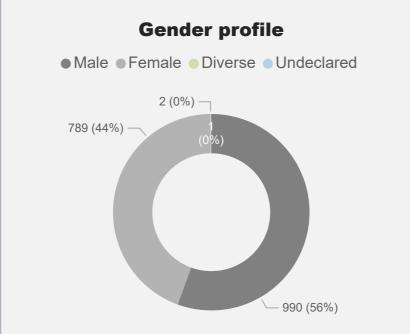
Vacancy Rate

15.0%

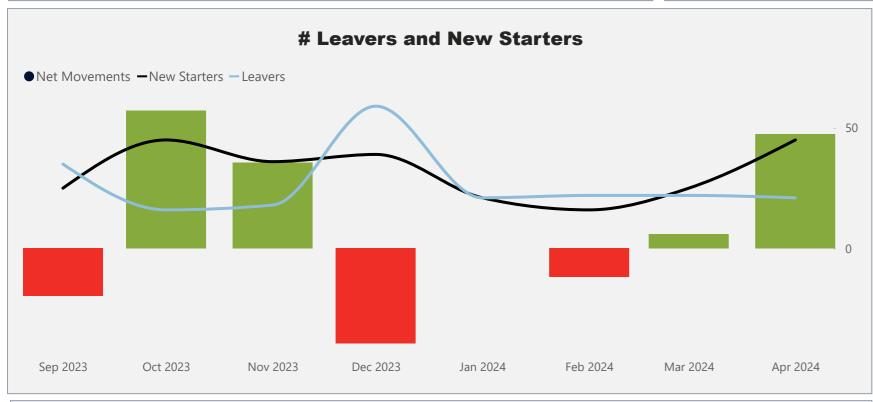
Overall Turnover

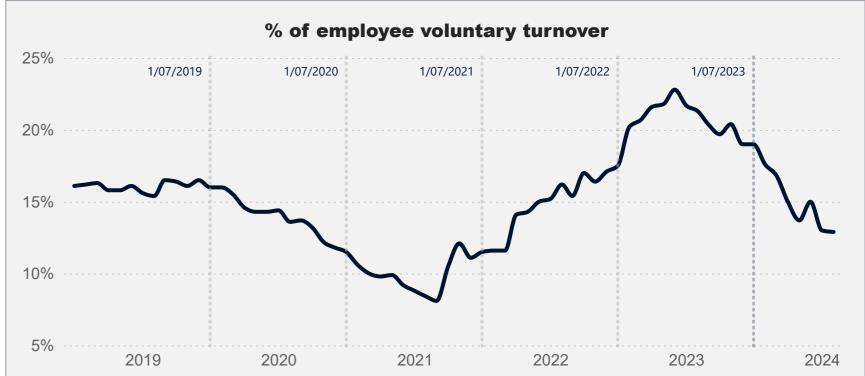


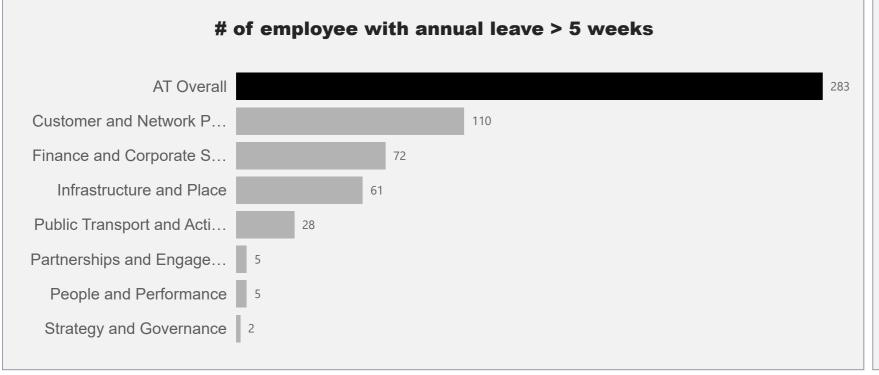












Unplanned leave days					
Date	April 2024				
Title	Sick Leave Days	Domestic Leave Days	Bereavement Leave Days	ACC Leave Days	Total
Customer and Network Performance	394	89	47	84	614
Finance and Corporate Services	117	19	3		139
Infrastructure and Place	147	26	11		184
Partnerships and Engagement	10	5	3		18
People and Performance	43	1	1		45
Public Transport and Active Modes	40	5	5		50
Strategy and Governance	10	1	3		14
Total	761	146	72	84	1,063